




Je m'appelle \_\_\_\_\_.

J'ai \_\_\_\_\_ ans.





© Light Bulb Languages 2015



Je m'appelle \_\_\_\_\_.



J'ai \_\_\_\_\_ ans.



© Light Bulb Languages 2015

Je m'appelle \_\_\_\_\_.

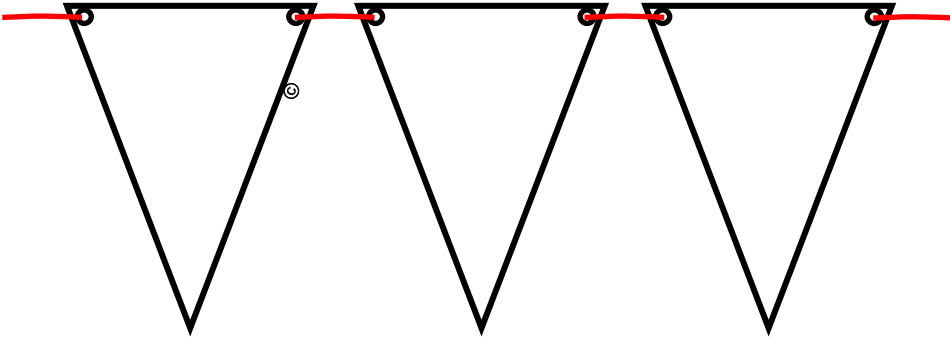
J'ai \_\_\_\_\_ ans.



© Light Bulb Languages 2015

There are two ways of joining the triangles together:

1. Punch out the holes shown and use string or treasury tags to join the triangles together.



2. Fold the top tab to the back and stick it down over a string. (Image is as seen from the back)

